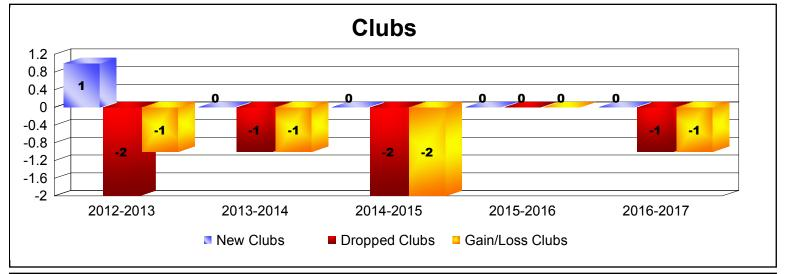
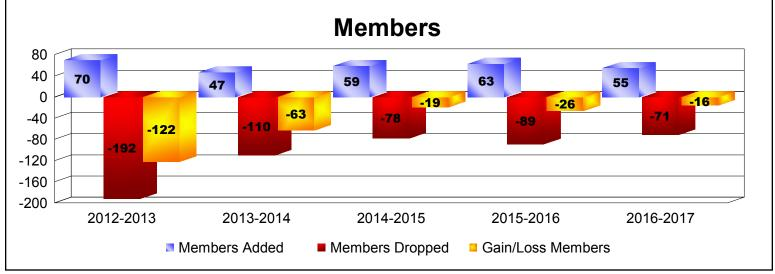
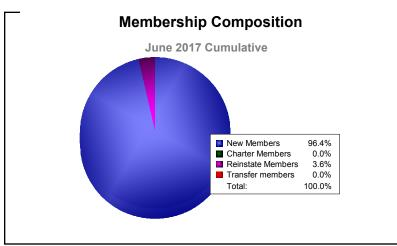
District 14 W

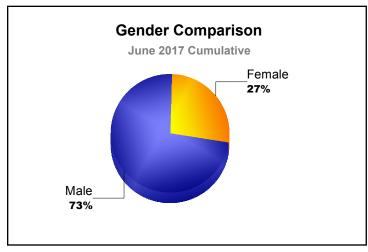
As of June 2017 Cumulative

Year	New Clubs	Dropped Clubs	Gain/ Loss Clubs	New Members	Charter Members	Reinstate Members	Transfer Members	Total Member Added	Total Members Dropped	Gain/ Loss Members
2012-2013	1	-2	-1	42	22	5	1	70	-192	-122
2013-2014	0	-1	-1	41	1	3	2	47	-110	-63
2014-2015	0	-2	-2	56	0	1	2	59	-78	-19
2015-2016	0	0	0	59	0	4	0	63	-89	-26
2016-2017	0	-1	-1	53	0	2	0	55	-71	-16
Average	0	-1	-1	50	5	3	1	59	-108	-49









MBR0065 Page 1 of 1 7/21/2017 12:52:38PM